

IADC ISP PROGRAM

2016



Summary of Occupational Incidents

(Africa Land Totals)



Table of Contents

(Table of Contents is Hyperlinked, Just click on Topic & go)

IADC 2016 AFRICA LAND TOTALS (TABLE 1)	1
Africa Land Total Incidence Rates vs Man-hours (Figure 1)	1
IADC 2016 AFRICA LAND CHARTS	
Africa Land Total Lost Time Incidents by Month (Chart 1)	
Africa Land Total Recordable Incidents by Month (Chart 2)	3
Africa Land Total Lost Time Incidents by Occupation (Chart 3)	4
Africa Land Total Recordable Incidents by Occupation (Chart 4)	
Africa Land Total Lost Time Incidents by Body Part (Chart 5)	
Africa Land Total Recordable Incidents by Body Part (Chart 6)	
Africa Land Total Lost Time Incidents by Incident Type (Chart 7)	
Africa Land Total Recordable Incidents by Incident Type (Chart 8)	
Africa Land Total Lost Time Incidents by Equipment (Chart 9)	
Africa Land Total Recordable Incidents by Equipment (Chart 10)	11
Africa Land Total Lost Time Incidents by Operation (Chart 11)	
Africa Land Total Recordable Incidents by Operation (Chart 12)	
Africa Land Total Lost Time Incidents by Location (Chart 13)	14
Africa Land Total Recordable Incidents by Location (Chart 14)	15
Africa Land Total Lost Time Incidents by Time in Service (Chart 15)	
Africa Land Total Recordable Incidents by Time in Service (Chart 16)	17
Africa Land Total Lost Time Incidents by Time of Day (Chart 17)	18
Africa Land Total Recordable Incidents by Time of Day (Chart 18)	19
Africa Land Total Lost Time Incidents by Age (Chart 19)	
Africa Land Total Recordable Incidents by Age (Chart 20)	



IADC 2016 Africa Land Totals (Table 1)

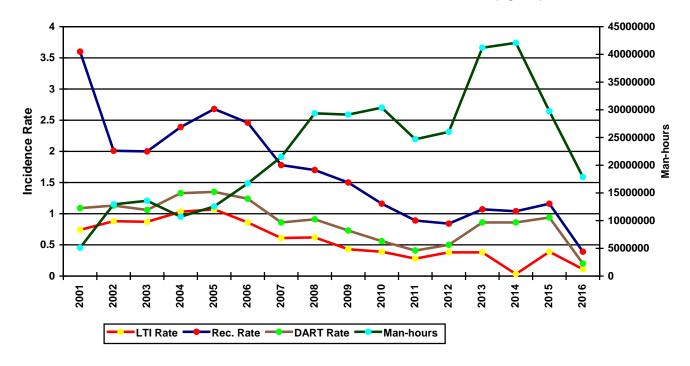
	<u>Total</u>
Total Man-hours	17,869,835
Total Medical Treatment Incidents	17
Total Restricted Work Incidents	8
Total Lost Time Incidents	10
Total Fatalities	0
Total Recordables	35
MTO Incidence Rate	0.19
RWC Incidence Rate	0.09
LTI Incidence Rate	0.11
LTI Frequency Rate	0.56
DART Incidence Rate	0.20
DART Frequency Rate	1.01
Recordable Incidence Rate	0.39
Recordable Frequency Rate	1.96

Companies Reporting: Land - 11

Medical Treatment Incidence Rate = MTOs X 200,000 Restricted Work Incidence Rate = RWCs X 200,000 Lost Time Incidence Rate = LTIs + FTLs X 200,000 DART Incidence Rate = LTIs + RWC X 200,000 Recordable Incidence Rate = RCRD X 200,000

Lost Time Frequency Rate = LTIs +FTLs X 1,000,000 DART Frequency Rate = LTIs + RWC X 1,000,000 Recordable Frequency Rate = RCRD X 1,000,000

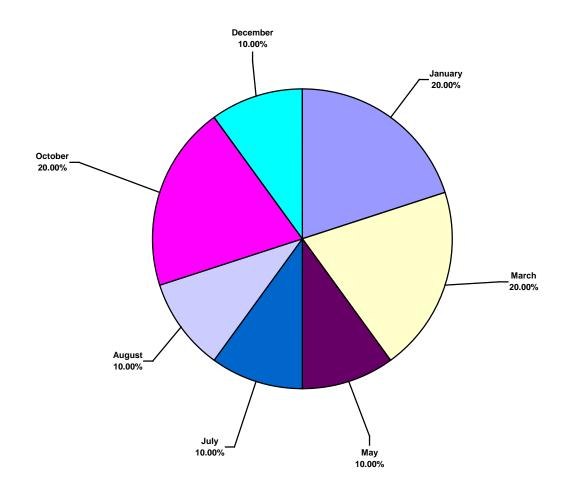
Africa Land Total Incidence Rates vs Man-hours (Figure 1)





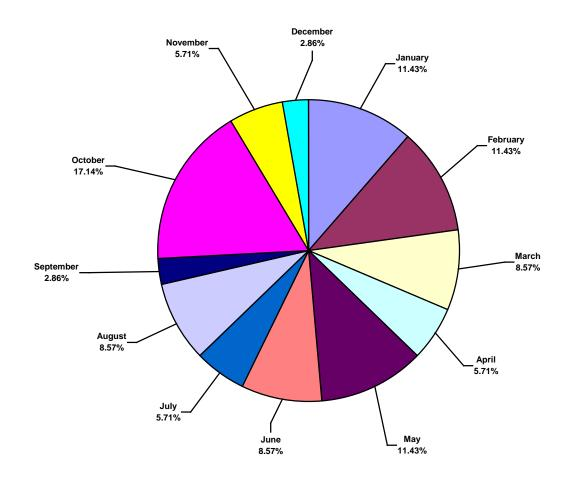
IADC 2016 Africa Land Charts

Africa Land Total Lost Time Incidents by Month (Chart 1) Based on 10 Incidents



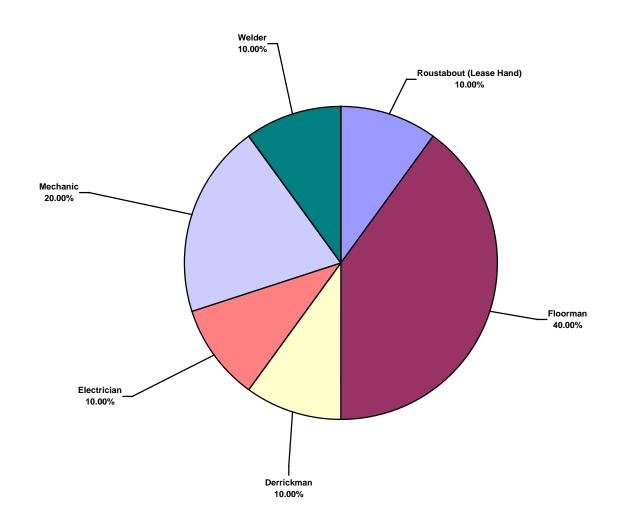


Africa Land Total Recordable Incidents by Month (Chart 2) Based on 35 Incidents



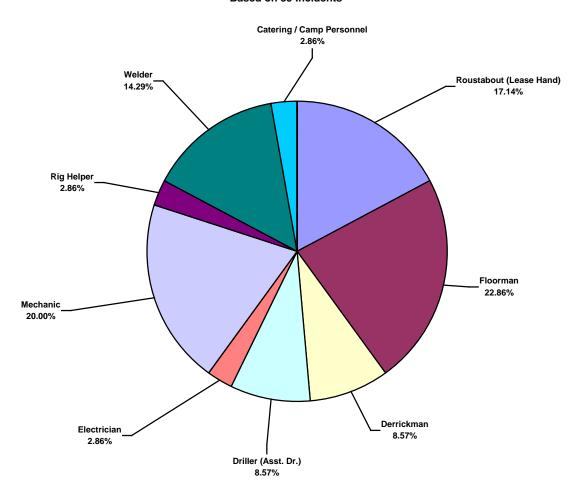


Africa Land Total Lost Time Incidents by Occupation (Chart 3) Based on 10 Incidents



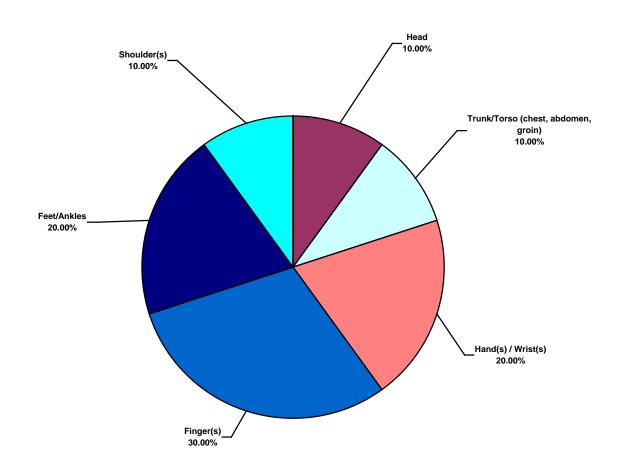


Africa Land Total Recordable Incidents by Occupation (Chart 4) Based on 35 Incidents



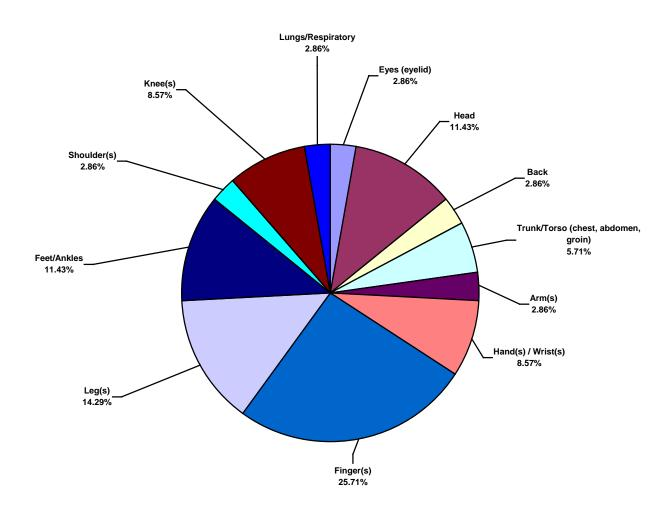


Africa Land Total Lost Time Incidents by Body Part (Chart 5) Based on 10 Incidents



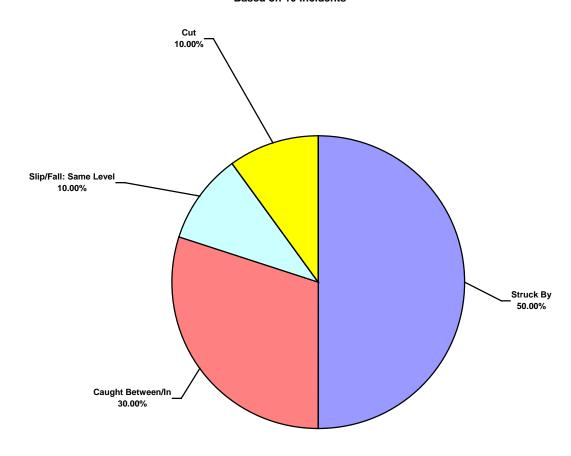


Africa Land Total Recordable Incidents by Body Part (Chart 6) Based on 35 Incidents



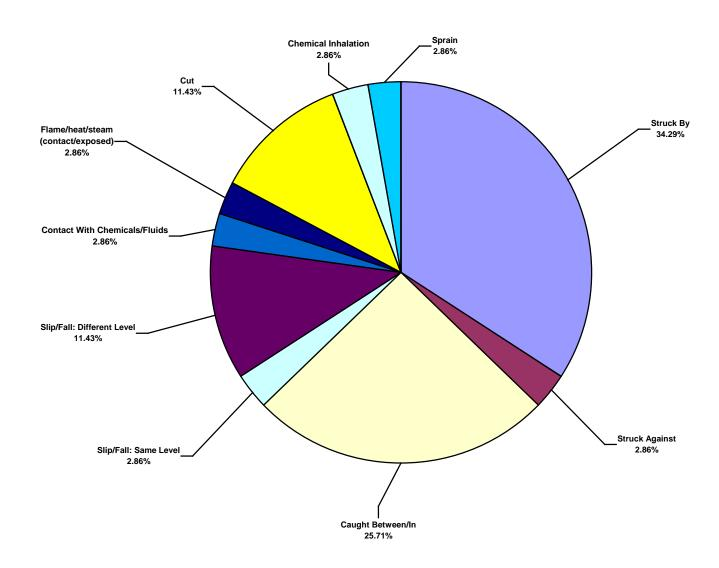


Africa Land Total Lost Time Incidents by Incident Type (Chart 7) Based on 10 Incidents



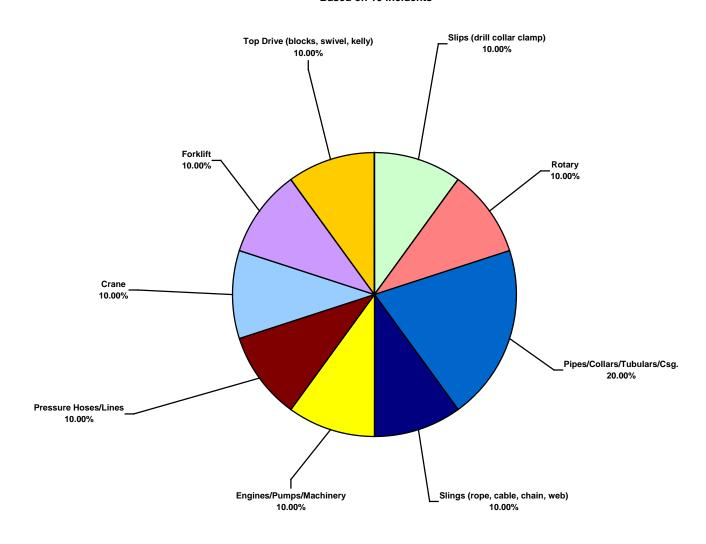


Africa Land Total Recordable Incidents by Incident Type (Chart 8) Based on 35 Incidents



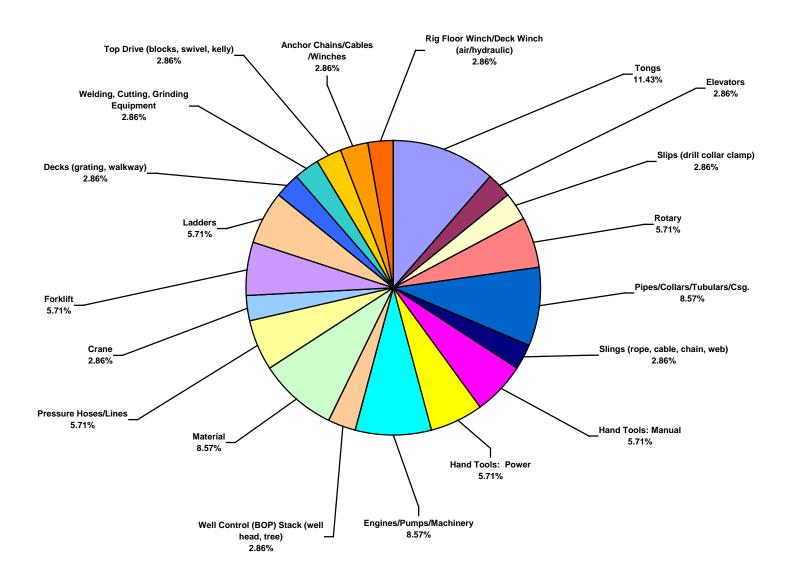


Africa Land Total Lost Time Incidents by Equipment (Chart 9) Based on 10 Incidents



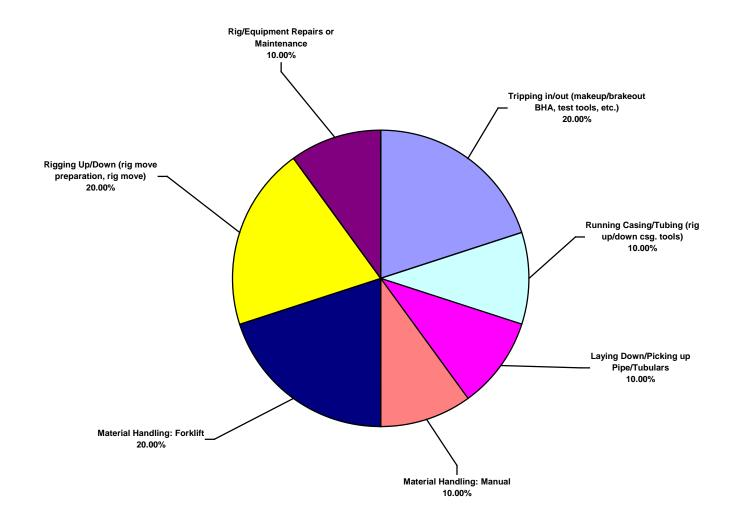


Africa Land Total Recordable Incidents by Equipment (Chart 10) Based on 35 Incidents



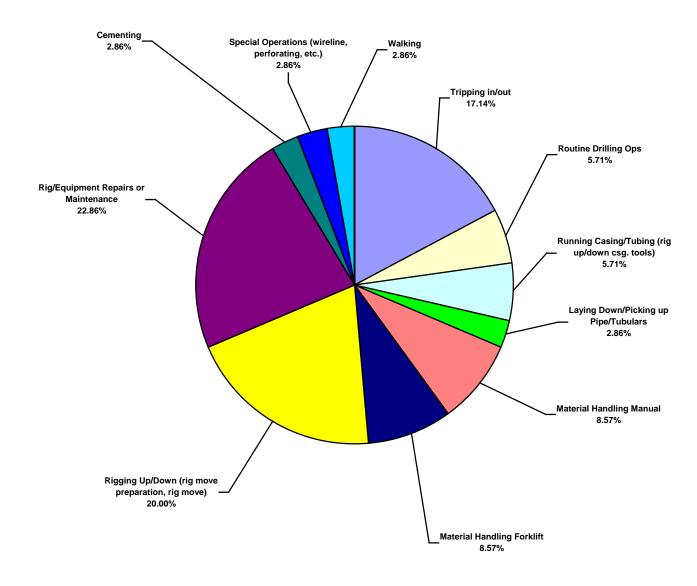


Africa Land Total Lost Time Incidents by Operation (Chart 11) Based on 10 Incidents



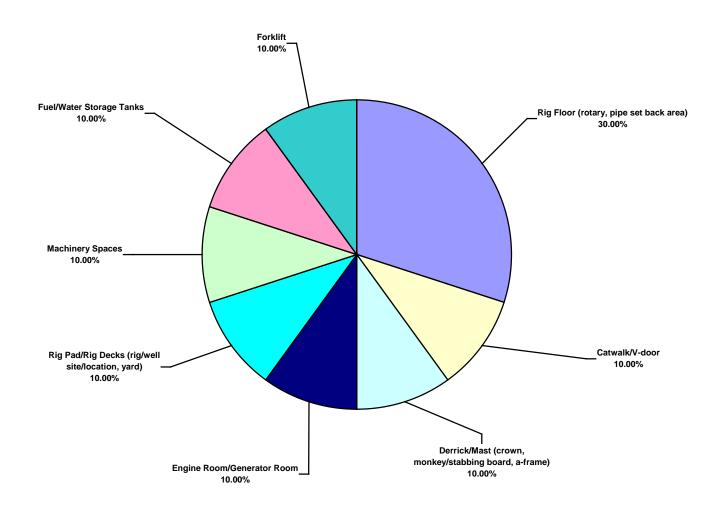


Africa Land Total Recordable Incidents by Operation (Chart 12) Based on 35 Incidents



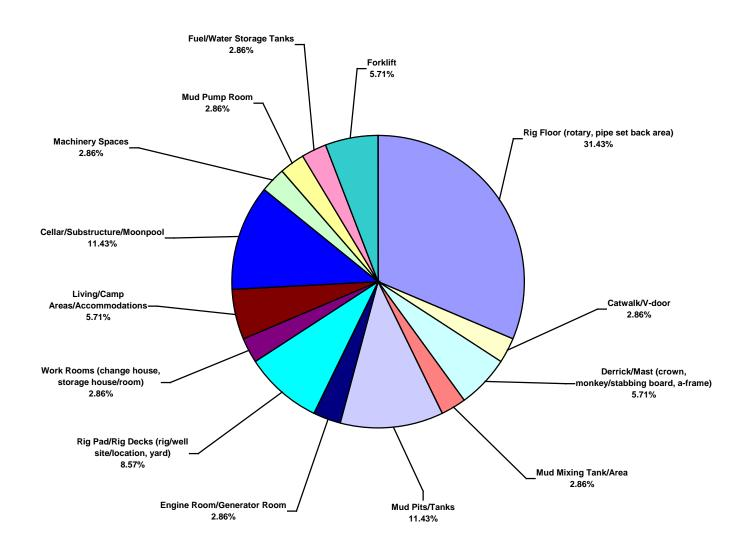


Africa Land Total Lost Time Incidents by Location (Chart 13) Based on 10 Incidents



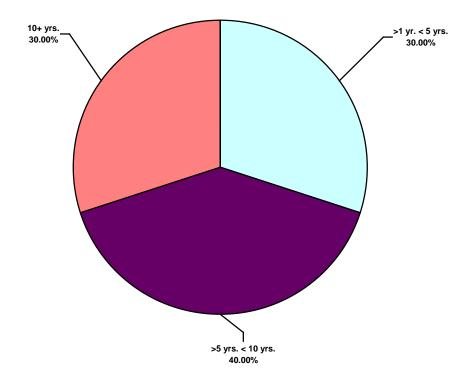


Africa Land Total Recordable Incidents by Location (Chart 14) Based on 35 Incidents



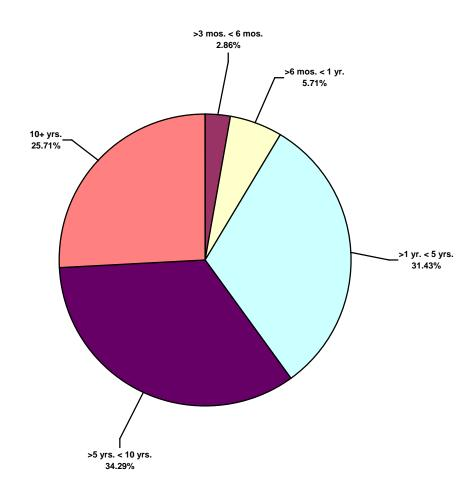


Africa Land Total Lost Time Incidents by Time in Service (Chart 15) Based on 10 Incidents



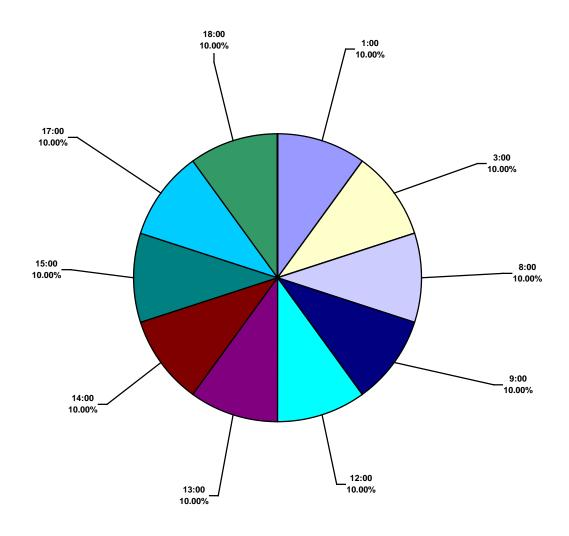


Africa Land Total Recordable Incidents by Time in Service (Chart 16) Based on 35 Incidents



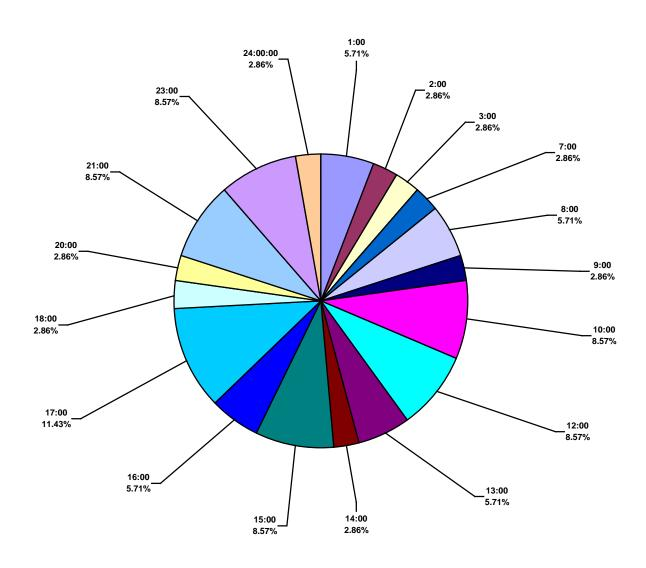


Africa Land Total Lost Time Incidents by Time of Day (Chart 17) Based on 10 Incidents



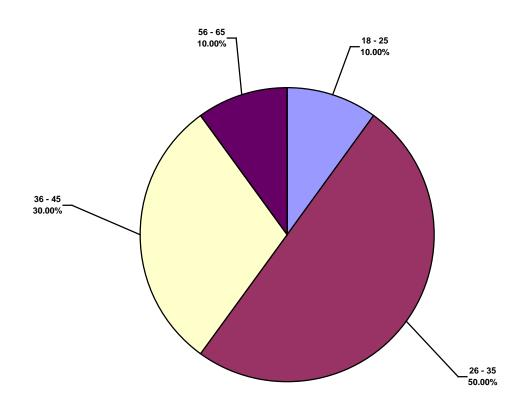


Africa Land Total Recordable Incidents by Time of Day (Chart 18) Based on 35 Incidents





Africa Land Total Lost Time Incidents by Age (Chart 19) Based on 10 Incidents





Africa Land Total Recordable Incidents by Age (Chart 20) Based on 35 Incidents

